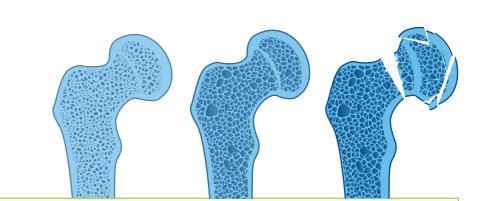
BROKEN BONES, BROKEN LIVES

THE FRAGILITY FRACTURE CRISIS IN THE UNITED KINGDOM




OSTEOPOROSIS






+26.2%



ESTIMATED LIFETIME RISK OF HIP FRACTURE





FOR WOMEN

8.3%

17.2%

520.000 NEW FRACTURES 2017 IN THE UK DURING

SIGNIFICANT INCREASE IN FRAGILITY FRACTURES EXPECTED

APPROXIMATELY

TOTAL NUMBER OF FRAGILITY FRACTURES PER YEAR



520.000

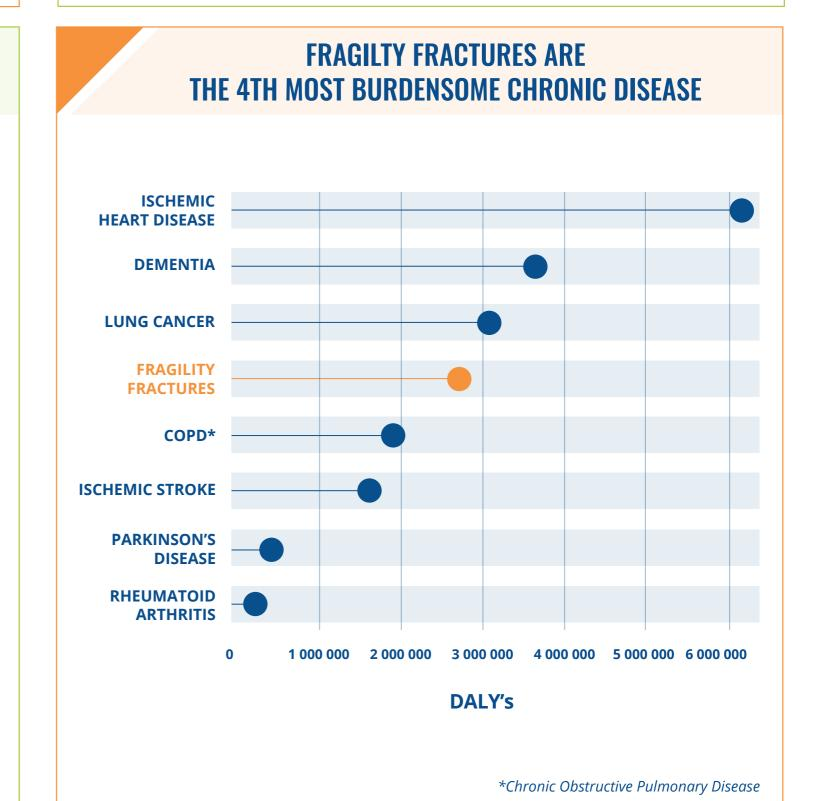
of which 50% were MOFs*

- **HIP FRACTURES**
- 19%
- **VERTEBRAL FRACTURES**
- 16%

65%

OTHER FRACTURES

* Major Osteoporotic Fractures



SIGNIFICANT HEALTHCARE COSTS

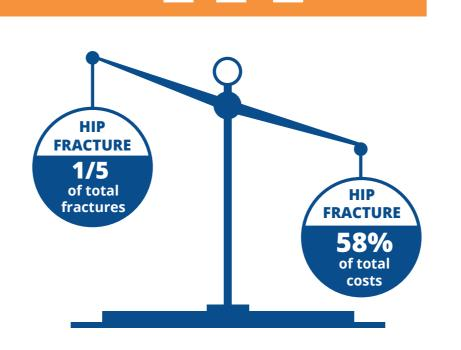
FRACTURE-RELATED COSTS £ £ £

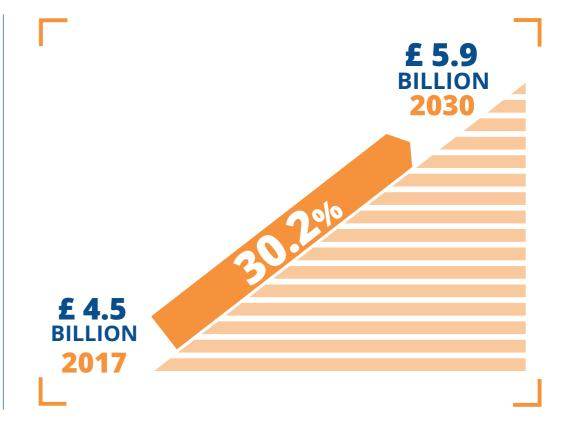


Happen during first **year** after fracture



Highest with hip **fractures**





LIFE-CHANGING IMPACT OF FRAGILITY FRACTURES



LONG-TERM CARE

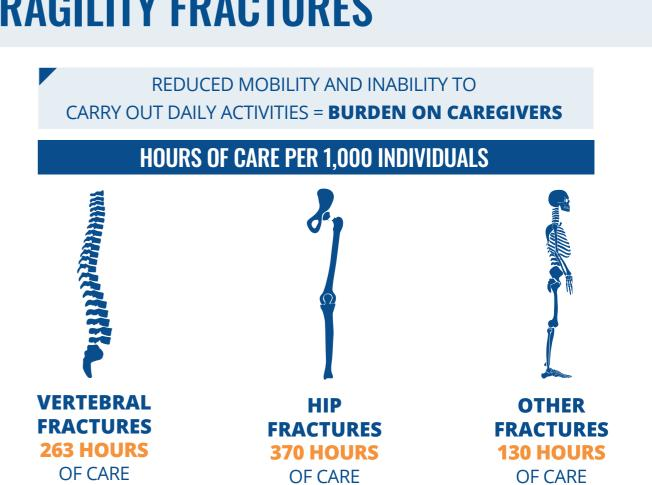
35.3% of patients aged 90 + years move into long-term care following hip fracture

SICK DAYS

retirement age affected by fragility fractures.

taken in UK among individuals of pre-

2.626.421



EFFECTIVE MANAGEMENT IMPROVES OUTCOMES AND REDUCES COSTS

MASSIVE TREATMENT GAP



49%

OF WOMEN DO NOT **RECEIVE TREATMENT FOLLOWING A FRACTURE**

FRACTURE LIAISON SERVICES (FLS)

= cost-effective care delivery model to

IMPROVE OVERALL OUTCOMES & REDUCE COSTS EFFECTS of FLS (absolute change)

+24% +22% +20% BMD

realillelll testing Treatment adherence initiation -5% **Mortality** Re-fracture

rate

